

## Part Number: XAMR20A

 $20.32 \mathrm{mm} \; (0.8") \; 16 \; \mathrm{SEGMENT} \; \mathrm{SINGLE} \; \mathrm{DIGIT}$   $\mathrm{ALPHANUMERIC} \; \mathrm{DISPLAY}$ 

## **Features**


- Low power consumption
- ullet Robust package
- I.C. Compatible
- Standard configuration: Gray face w/ white segments

www.SunLEDusa.com

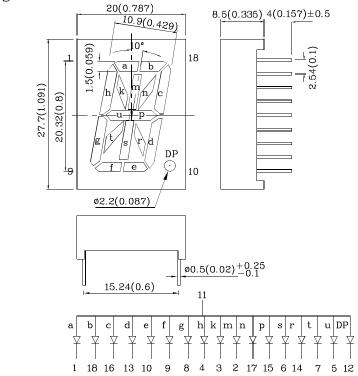
- Optional black face provides superior color contrast
- RoHS Compliant







# Package Schematics



#### Notes:

- 1. All dimensions are in millimeters (inches), Tolerance is  $\pm 0.25 (0.01")$  unless otherwise noted.
- 2. Specifications are subject to change without notice.

Absolute Maximum Ratings (T <sub>A</sub> =25°C)	MR (GaAlAs)	Unit		
Reverse Voltage	$V_{\mathrm{R}}$	5	V	
Forward Current	$I_{\mathrm{F}}$	30	mA	
Forward Current (Peak) 1/10 Duty Cycle 0.1ms Pulse Width	ifs	155	mA	
Power Dissipation	$P_{D}$	75	mW	
Operating Temperature	$T_{A}$	-40 ~ +85	°C	
Storage Temperature	Tstg	-40 ~ +85		
Lead Solder Temperature [2mm Below Package Base]	260°C For 3-5 Seconds			

Operating Characteristics (T <sub>A</sub> =25°C)		MR (GaAlAs)	Unit
Forward Voltage (Typ.) (I <sub>F</sub> =10mA)	$V_{\mathrm{F}}$	1.8	V
Forward Voltage (Max.) (I <sub>F</sub> =10mA)	$V_{\mathrm{F}}$	2.5	V
Reverse Current (Max.) $(V_R=5V)$	$I_{ m R}$	10	uA
Wavelength of Peak Emission CIE127-2007* (Typ.) (I <sub>F</sub> =10mA)	λΡ	655*	nm
Wavelength of Dominant Emission CIE127-2007* (Typ.) $(I_F=10\text{mA})$	λD	640*	nm
Spectral Line Full Width At Half-Maximum (Typ.) (I <sub>F</sub> =10mA)	$\triangle \lambda$	20	nm
Capacitance (Typ.) (V <sub>F</sub> =0V, f=1MHz)	C	45	pF

Part Number	Emitting Color	Emitting Material	Luminous CIE127 (I <sub>F</sub> =10m	-2007*	Wavelength CIE127-2007* nm λP	Description
			min.	typ.		
XAMR20A	Red	GaAlAs	14000 3600*	26990 7990*	655*	Common Anode, Rt. Hand Decimal.

<sup>\*</sup>Luminous intensity value and wavelength are in accordance with CIE127-2007 standards.

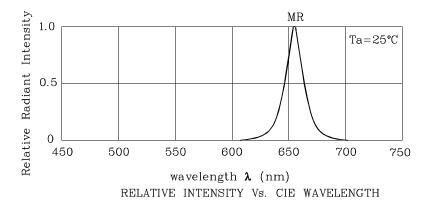
Feb 28.2014

XDSA1132 V7-X Layout: Maggie L.

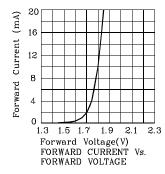
## Part Number: XAMR20A

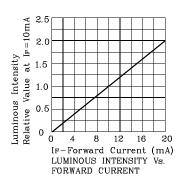
20.32mm (0.8") 16 SEGMENT SINGLE DIGIT ALPHANUMERIC DISPLAY

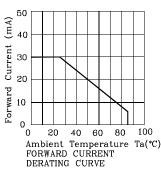


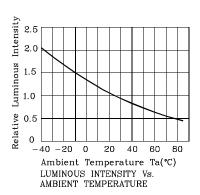


#### ❖ MR

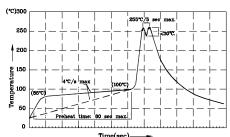








Wave Soldering Profile for Thru-Hole Products (Pb-Free Components)



- nmend pre-heat temperature of 105°C or less (as measured with a noccouple attached to the LED pins) prior to immersion in the solder with a maximum solder bath temperature of 250°C wave soldering temperature between 245°C  $\sim$  255°C for 3 sec (5 sec
- 2.Peak wave soldering temperature oetwermax).
  3.Do not apply stress to the epoxy resin (-Pixtures should not incur stress on the during soldering process.
  5.SAC 305 solder alloy is recommended.
  6.No more than one wave soldering pass.

#### Remarks:

If special sorting is required (e.g. binning based on forward voltage, luminous intensity / luminous flux, or wavelength),

the typical accuracy of the sorting process is as follows:

- 1. Wavelength: +/-1nm
- 2. Luminous Intensity / Luminous Flux: +/-15%
- 3. Forward Voltage: +/-0.1V

Note: Accuracy may depend on the sorting parameters.



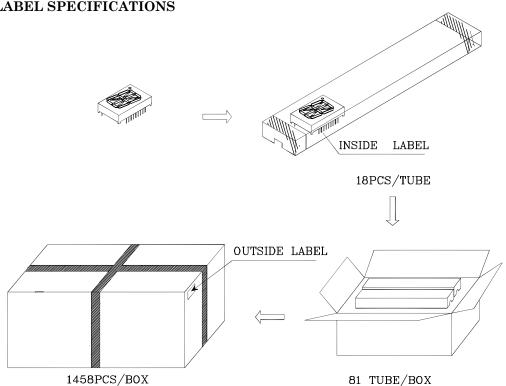
www.SunLEDusa.com

### Part Number: XAMR20A

20.32mm (0.8") 16 SEGMENT SINGLE DIGIT ALPHANUMERIC DISPLAY



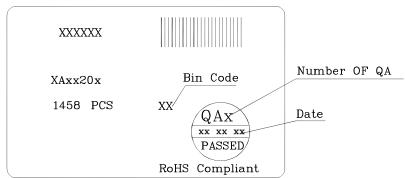
## PACKING & LABEL SPECIFICATIONS



### Inside Label On IC-tube



#### Outside Label On Box



## TERMS OF USE

- 1. Data presented in this document reflect statistical figures and should be treated as technical reference only.
- 2. Contents within this document are subject to improvement and enhancement changes without notice.
- 3. The product(s) in this document are designed to be operated within the electrical and environmental specifications indicated on the datasheet. User accepts full risk and responsibility when operating the product(s) beyond their intended specifications.
- 4. The product(s) described in this document are intended for electronic applications in which a person's life is not reliant upon the LED. Please consult with a SunLED representative for special applications where the LED may have a direct impact on a person's life.
- 5. The contents within this document may not be altered without prior consent by SunLED.
- 6. Additional technical notes are available at http://www.SunLEDusa.com/TechnicalNotes.asp

Feb 28,2014