

Vishay Draloric

RF Power Plate Capacitors for Higher Voltages Class 1 Ceramic



FEATURES

- Low losses
- High reliability
- · High voltage ratings

APPLICATIONS

These high technology are designed for usage in high frequency heating and welding equipment were high voltage ratings are required. The insulation rim made from silicone rubber minimize the adverse effects of moisture, dust, and other impurities in the working environment.

QUICK REFERENCE DATA										
DESCRIPTION	VALUE									
Ceramic Class	1									
Ceramic Dielectric	R7, R16, R42, R85, R230									
Туре	PEF 220									
Voltage (V _p)	12 000	13 000	14 000	15 000	16 000	17 000	18 000	20 000		
Min. Capacitance (pF)	400	4000	300	7000	250	3000	500	160		
Max. Capacitance (pF)	6000	10 000	1600	8000	1200	3000	500	6000		
Mounting	Screw terminal									

MATERIAL

Capacitor elements made from Class 1 ceramic dielectric with noble metal electrodes.

Flexible connection terminals copper/brass, silver plated, to allow for series and parallel interconnection

MARKING

Type designator, capacitance value and tolerance, rated RF voltage, production date code, ceramic material code, manufacturer logo.

FINISH

Noble metal electrodes and terminals are protective lacquered.

The PEF 220 type features an insulating rim made from silicone elastomer to minimize the adverse effects of moisture, dustand other impurities in the working environment and to improve the characteristics of the electrical field.

CAPACITANCE RANGE

160 pF to 10 nF

CAPACITANCE TOLERANCE

± 20 %, ± 10 %

CERAMIC DIELECTRIC

- R7 (TCC + 100 ppm/K)
- R16 (TCC + 100 ppm/K)
- R42 (TCC 250 ppm/K)
- R85 (TCC 750 ppm/K)
- R230 (TCC 750 ppm/K)

RATED VOLTAGE

- 12 kV_p
- 13 kV_p
- 14 kV_n
- 15 kV_p
- 16 kV_p
- 17 kV_p
- 18 kV_p
 20 kV_p

DIELECTRIC STRENGTH TEST

200 % of rated voltage, 50 Hz

DISSIPATION FACTOR

R16: Max. 0.04 %

R7, R42, R85, R230: Max. 0.05 %

Measuring frequencies:

1 MHz (< 1 nF); 300 kHz or 100 kHz (\geq 1 nF)

INSULATION RESISTANCE

Min. 100 000 M Ω (at 25 °C)

OPERATING TEMPERATURE RANGE

- 55 °C to + 100 °C



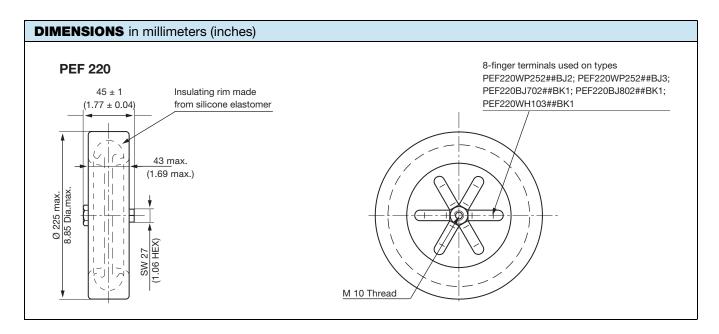
Vishay Draloric

SAP PART NUMBER AND ELECTRICAL DATA									
PART NUMBER	CERAMIC	CAP. VALUE (pF)	RATED VOLTAGE (kV _p)	RATED POWER ⁽¹⁾ (kvar)	RATED CURRENT (A _{RMS})				
TYPE PEF 220									
PEF220WP161##BF1		160	20						
PEF220WP201##BF1		200	20	110	60				
PEF220WL251##BF1	R 7	250	16						
PEF220WJ301##BF1		300	14						
PEF220WF401##BF1		400	12						
PEF220WN501##BG1	R 16	500	18	140	60				
PEF220WL601##BG1	ח וט	600	16	140					
PEF220WP801##BH1		800	20	140	60				
PEF220WP102##BH1	R 42	1000							
PEF220WL122##BH1	H 42	1200	16	140	60				
PEF220WJ162##BH1		1600	14						
PEF220WP202##BJ1		2000	20	140	60				
PEF220WP252##BJ1		2500							
PEF220WP252##BJ3		2500			100				
PEF220WP252##BJ2	R85	2500			125				
PEF220WM302##BJ1	H85	3000	17	140					
PEF220WH402##BJ1		4000	10		60				
PEF220WH502##BJ1		5000	13						
PEF220WF602##BJ1		6000	12	1					
PEF220WP602##BK1		6000	20		60				
PEF220BJ702##BK1	D 000	7000	45	140	100				
PEF220BJ802##BK1	R 230	8000	15						
PEF220WH103##BK1		10 000	13]					

Notes

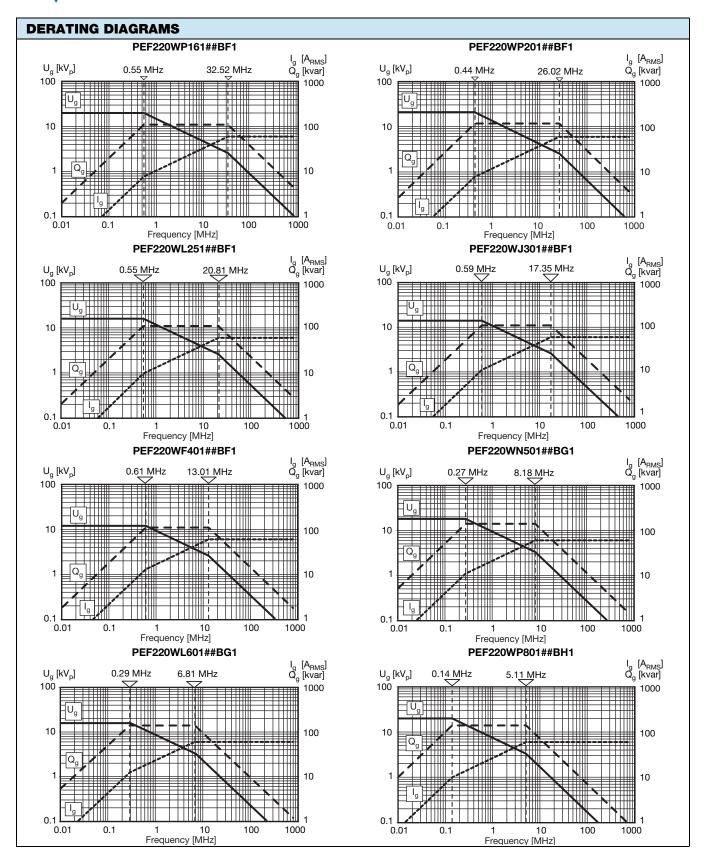
• ## 14^{th} to 15^{th} digit: Capacitance tolerance code \pm 20 % = 38, \pm 10 % = 36, \pm 5 % = 33

⁽¹⁾ The surface temperature during operation must not exceed + 100 °C



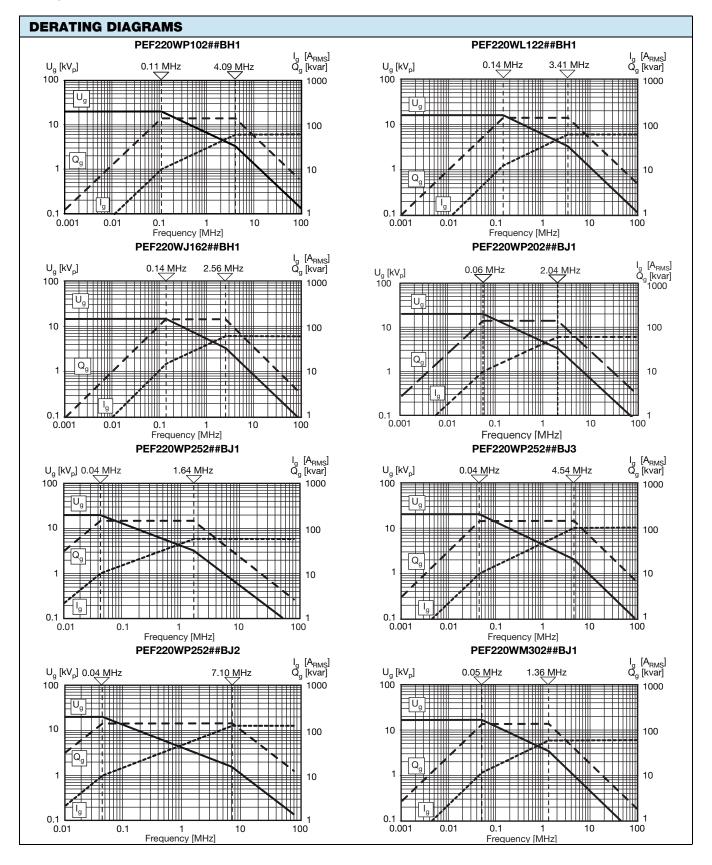






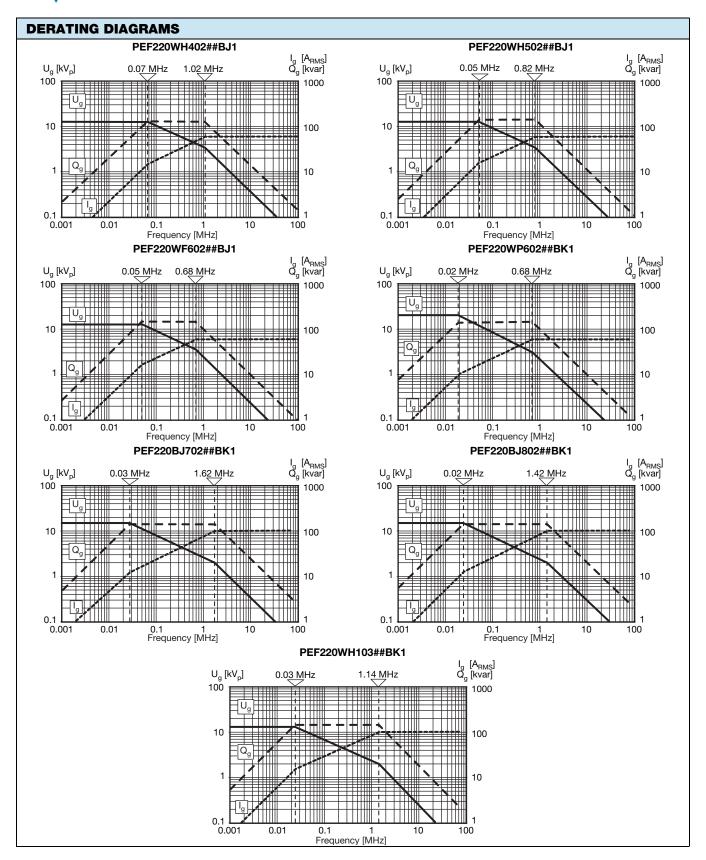














Legal Disclaimer Notice

Vishay

Disclaimer

ALL PRODUCT, PRODUCT SPECIFICATIONS AND DATA ARE SUBJECT TO CHANGE WITHOUT NOTICE TO IMPROVE RELIABILITY, FUNCTION OR DESIGN OR OTHERWISE.

Vishay Intertechnology, Inc., its affiliates, agents, and employees, and all persons acting on its or their behalf (collectively, "Vishay"), disclaim any and all liability for any errors, inaccuracies or incompleteness contained in any datasheet or in any other disclosure relating to any product.

Vishay makes no warranty, representation or guarantee regarding the suitability of the products for any particular purpose or the continuing production of any product. To the maximum extent permitted by applicable law, Vishay disclaims (i) any and all liability arising out of the application or use of any product, (ii) any and all liability, including without limitation special, consequential or incidental damages, and (iii) any and all implied warranties, including warranties of fitness for particular purpose, non-infringement and merchantability.

Statements regarding the suitability of products for certain types of applications are based on Vishay's knowledge of typical requirements that are often placed on Vishay products in generic applications. Such statements are not binding statements about the suitability of products for a particular application. It is the customer's responsibility to validate that a particular product with the properties described in the product specification is suitable for use in a particular application. Parameters provided in datasheets and/or specifications may vary in different applications and performance may vary over time. All operating parameters, including typical parameters, must be validated for each customer application by the customer's technical experts. Product specifications do not expand or otherwise modify Vishay's terms and conditions of purchase, including but not limited to the warranty expressed therein.

Except as expressly indicated in writing, Vishay products are not designed for use in medical, life-saving, or life-sustaining applications or for any other application in which the failure of the Vishay product could result in personal injury or death. Customers using or selling Vishay products not expressly indicated for use in such applications do so at their own risk. Please contact authorized Vishay personnel to obtain written terms and conditions regarding products designed for such applications.

No license, express or implied, by estoppel or otherwise, to any intellectual property rights is granted by this document or by any conduct of Vishay. Product names and markings noted herein may be trademarks of their respective owners.

Material Category Policy

Vishay Intertechnology, Inc. hereby certifies that all its products that are identified as RoHS-Compliant fulfill the definitions and restrictions defined under Directive 2011/65/EU of The European Parliament and of the Council of June 8, 2011 on the restriction of the use of certain hazardous substances in electrical and electronic equipment (EEE) - recast, unless otherwise specified as non-compliant.

Please note that some Vishay documentation may still make reference to RoHS Directive 2002/95/EC. We confirm that all the products identified as being compliant to Directive 2002/95/EC conform to Directive 2011/65/EU.

Vishay Intertechnology, Inc. hereby certifies that all its products that are identified as Halogen-Free follow Halogen-Free requirements as per JEDEC JS709A standards. Please note that some Vishay documentation may still make reference to the IEC 61249-2-21 definition. We confirm that all the products identified as being compliant to IEC 61249-2-21 conform to JEDEC JS709A standards.

Revision: 02-Oct-12 Document Number: 91000