Stacked Metallized PEN **Film Chip Capacitor**

Type : ECWU(X)



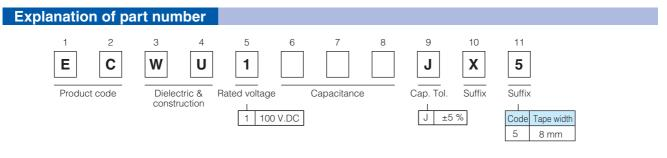
Stacked metallized PEN film as dielectric with simple mold-less construction

Features

- Small in size (minimum size 3.2 mm × 1.6 mm)
- 85 °C, 85 %RH, W.V. × 1.0 for 500 hours
- For reflow soldering
- RoHS directive compliant

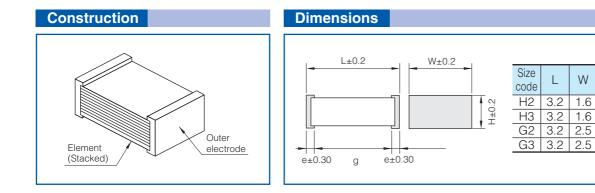
Recommended applications

• General purpose (Coupling, By-pass)



Specifications				
Category temp. range (Including temperature-rise on unit surface)	– 55 °C to +105 °C			
Rated voltage	100 V.DC			
Capacitance range	0.0010 µF to 0.010 µF (E12)			
Capacitance tolerance	±5 %(J)			
Dissipation factor (tan δ)	tan δ \leq 1.0 % (20 °C, 1 kHz)			
Withstand voltage	Between terminals : Rated volt. (V.DC)×150 %, 60 s			
Insulation resistance (IR)	IR ≥ 3000 MΩ (20 °C, 100 V.DC, 60 s)			
Soldering conditions	Reflow soldering : 250 °C max. and 60 s max. at more than 220 °C (Temp. at capacitor surface)			

* In case of applying voltage in alternating current (50 Hz or 60 Hz sine wave) to a capacitor with DC rated voltage, please refer to the page of "Permissible voltage (R.M.S) in alternating current corresponding to DC rated voltage".



Design and specifications are each subject to change without notice. Ask factory for the current technical specifications before purchase and/or use Should a safety concern arise regarding this product, please be sure to contact us immediately.

Unit : mm

0.65 ≥ 1.0

0.65 ≧ 1.0

0.65 ≧ 1.0

0.65 ≥ 1.0

g

W

1.6

1.6

Н

1.1

1.5

1.5

2.1

е

Taping specification for automatic mounting

Refer to the page of taping specifications

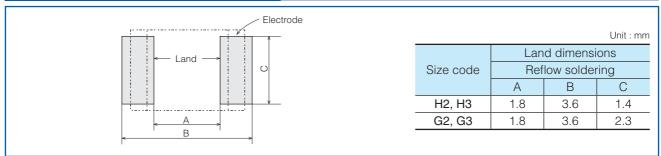
Rating · Dimensions · Quantity

• Capacitance tolerance : $\pm 5 \%$ (J)

Capacitance (µF)	Rated voltage 100 V.DC						
	Part No.	Dimensions (mm)			Size	<u>O'ty</u>	
		L	W	Н	code	Q'ty	
0.0010	ECWU1102JX5	3.2	1.6	1.1	H2	3000	
0.0012	ECWU1122JX5	3.2	1.6	1.1	H2		
0.0015	ECWU1152JX5	3.2	1.6	1.1	H2		
0.0018	ECWU1182JX5	3.2	1.6	1.1	H2		
0.0022	ECWU1222JX5	3.2	1.6	1.1	H2		
0.0027	ECWU1272JX5	3.2	1.6	1.1	H2		
0.0033	ECWU1332JX5	3.2	1.6	1.5	H3	2000	
0.0039	ECWU1392JX5	3.2	1.6	1.5	H3		
0.0047	ECWU1472JX5	3.2	1.6	1.5	H3		
0.0056	ECWU1562JX5	3.2	2.5	1.5	G2		
0.0068	ECWU1682JX5	3.2	2.5	1.5	G2		
0.0082	ECWU1822JX5	3.2	2.5	2.1	G3		
0.010	ECWU1103JX5	3.2	2.5	2.1	G3		

cap. \geq 0.012 μF : Please use 100 V.DC rating of ECWU(C)

Recommended for land dimensions



* It is not warrantable that you can mount the capacitor without trouble under all the mounting condition when "Recommender for Land dimensions" is adopted.