

### 3.5x2.7mm SURFACE MOUNT LED LAMP

Part Number: AA3527ASYS/J3-50MAV

Super Bright Yellow

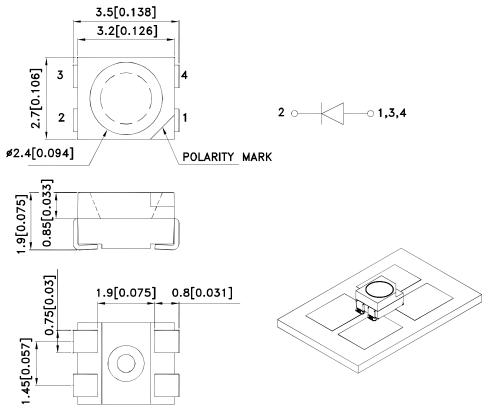
### **Features**

- Single color.
- Suitable for all SMT assembly and solder process.
- Available on tape and reel.
- Ideal for backlighting.
- Package : 2000pcs / reel.
- Moisture sensitivity level : level 3.
- RoHS compliant.

## Description

The Super Bright Yellow device is based on light emitting diode chip made from AlGaInP.

## **Package Dimensions**



- 1. All dimensions are in millimeters (inches).
- 2. Tolerance is  $\pm 0.25(0.01")$  unless otherwise noted.
- The specifications, characteristics and technical data described in the datasheet are subject to change without prior notice.
   The device has a single mounting surface. The device must be mounted according to the specifications.





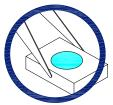
SPEC NO: DSAL6182 **REV NO: V.2B** DATE: MAR/02/2013 PAGE: 1 OF 6 CHECKED: Allen Liu APPROVED: WYNEC DRAWN: F.Cui ERP: 1201007378

## **Handling Precautions**

Compare to epoxy encapsulant that is hard and brittle, silicone is softer and flexible. Although its characteristic significantly reduces thermal stress, it is more susceptible to damage by external mechanical force.

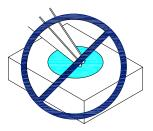
As a result, special handling precautions need to be observed during assembly using silicone encapsulated LED products. Failure to comply might lead to damage and premature failure of the LED.

1. Handle the component along the side surfaces by using forceps or appropriate tools.



2. Do not directly touch or handle the silicone lens surface. It may damage the internal circuitry.

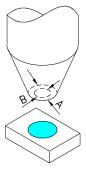




3. Do not stack together assembled PCBs containing exposed LEDs. Impact may scratch the silicone lens or damage the internal circuitry.



- 4.1. The inner diameter of the SMD pickup nozzle should not exceed the size of the LED to prevent air leaks.
- 4.2. A pliable material is suggested for the nozzle tip to avoid scratching or damaging the LED surface during pickup.
- 4.3. The dimensions of the component must be accurately programmed in the pick-and-place machine to insure precise pickup and avoid damage during production.



5. As silicone encapsulation is permeable to gases, some corrosive substances such as  $H_2S$  might corrode silver plating of leadframe. Special care should be taken if an LED with silicone encapsulation is to be used near such substances.

All design applications should refer to Kingbright application notes available at <a href="http://www.KingbrightUSA.com/ApplicationNotes">http://www.KingbrightUSA.com/ApplicationNotes</a>

SPEC NO: DSAL6182 REV NO: V.2B DATE: MAR/02/2013 PAGE: 2 OF 6
APPROVED: WYNEC CHECKED: Allen Liu DRAWN: F.Cui ERP: 1201007378



## **Selection Guide**

Part No.	Dice	Lens Type	lv (mcd) [2] @ 50mA		Viewing Angle [1]
			Min.	Тур.	201/2
AA3527ASYS/J3-50MAV	Super Bright Yellow (AlGaInP)	Water Clear	1000	1600	120°

- 1.  $\theta$ 1/2 is the angle from optical centerline where the luminous intensity is 1/2 of the optical peak value.
- Luminous intensity/ luminous Flux: +/-15%.
   Luminous intensity value is traceable to the CIE127-2007 compliant national standards.

## Electrical / Optical Characteristics at TA=25°C

Symbol	Parameter	Device	Тур.	Max.	Units	Test Conditions
λpeak	Peak Wavelength	Super Bright Yellow	590		nm	IF=50mA
λD [1]	Dominant Wavelength	Super Bright Yellow	590		nm	IF=50mA
Δλ1/2	Spectral Line Half-width	Super Bright Yellow	20		nm	I==50mA
С	Capacitance	Super Bright Yellow	45		pF	VF=0V;f=1MHz
VF [2]	Forward Voltage	Super Bright Yellow	2.3	2.8	V	IF=50mA
lR	Reverse Current	Super Bright Yellow		10	uA	V <sub>R</sub> =5V

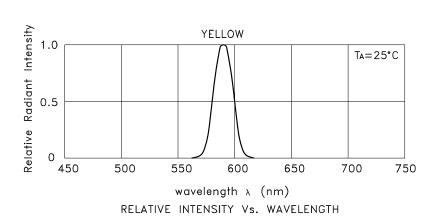
- 1.Wavelength: +/-1nm.
- Forward Voltage: +/-0.1V.
   Wavelength value is traceable to the CIE127-2007 compliant national standards.

## Absolute Maximum Ratings at TA=25°C

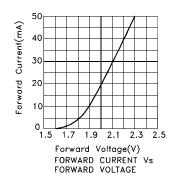
Parameter	Super Bright Yellow	Units	
Power dissipation	140	mW	
DC Forward Current	50	mA	
Peak Forward Current [1]	140	mA	
Reverse Voltage	5	V	
Operating Temperature	-40°C To +85°C		
Storage Temperature	-40°C To +85°C		

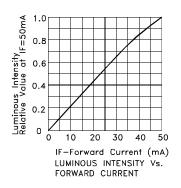
1. 1/10 Duty Cycle, 0.1ms Pulse Width.

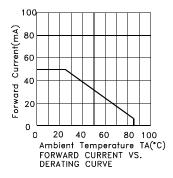
SPEC NO: DSAL6182 **REV NO: V.2B** DATE: MAR/02/2013 PAGE: 3 OF 6 APPROVED: WYNEC **CHECKED: Allen Liu** DRAWN: F.Cui ERP: 1201007378

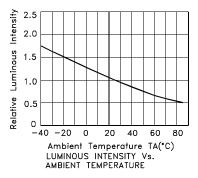


**Super Bright Yellow** AA3527ASYS/J3-50MAV

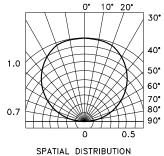








PAGE: 4 OF 6



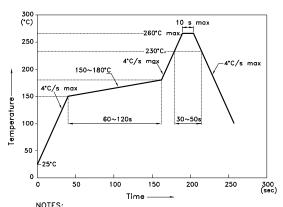
**REV NO: V.2B** 

SPEC NO: DSAL6182 DATE: MAR/02/2013 APPROVED: WYNEC **CHECKED: Allen Liu** ERP: 1201007378 DRAWN: F.Cui

### AA3527ASYS/J3-50MAV

Reflow soldering is recommended and the soldering profile is shown below. Other soldering methods are not recommended as they might cause damage to the product.

Reflow Soldering Profile For Lead-free SMT Process.



- NOTES:

  1.We recommend the reflow temperature 245°C(+/-5°C). The maximum soldering temperature should be limited to 260°C.

  2.Don't cause stress to the epoxy resin while it is exposed to high temperature.
- to high temperature.

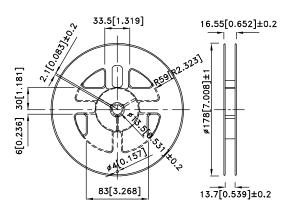
  3.Number of reflow process shall be 2 times or less.

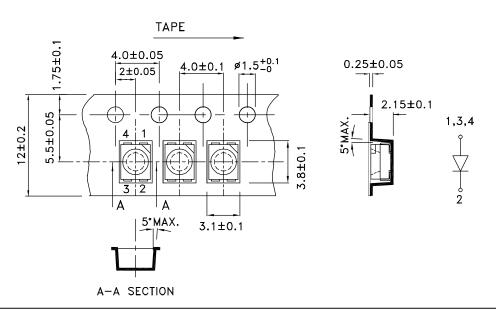
## Recommended Soldering Pattern (Units: mm; Tolerance: ± 0.1)

## 11.1 4.8 1.5 4.8 0 0 0 1.1 Solder Resist

## Tape Dimensions (Units : mm)

## **Reel Dimension**



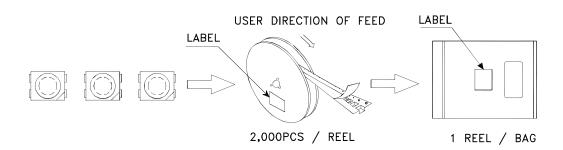


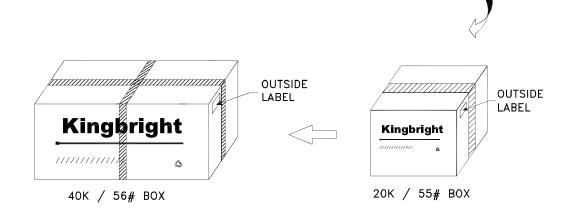
SPEC NO: DSAL6182 REV NO: V.2B DATE: MAR/02/2013 PAGE: 5 OF 6

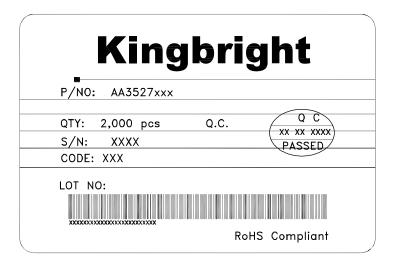
APPROVED: WYNEC CHECKED: Allen Liu DRAWN: F.Cui ERP: 1201007378

## PACKING & LABEL SPECIFICATIONS

## AA3527ASYS/J3-50MAV







SPEC NO: DSAL6182 APPROVED: WYNEC REV NO: V.2B CHECKED: Allen Liu DATE: MAR/02/2013 DRAWN: F.Cui PAGE: 6 OF 6 ERP: 1201007378